#### Software Design, Modeling, and Analysis in UML

http://swt.informatik.uni-freiburg.de/teaching/WS2012-13/sdmauml

#### Exercise Sheet 3

Early submission: Monday, 2012-12-03, 12:00 Regular submission: Tuesday, 2012-12-04, 10:00

### Exercise 1 (4/20 Points)

Consider the class diagram in Figure 1. Note that some characteristics of associations/association ends are omitted. We want to distinguish three "severity levels" for omissions:

- Serious: different conventions would lead to different consistent system states.
- Annoying: could lead to difficulties when working with the diagram, for instance, when adding constraints.
- Not severe: none of the two.

For each severity level, give an example in the diagram. Explain your example in your particular understanding of "severity level".

For level "serious", use object diagrams to illustrate the most interesting case where a different choice of defaults makes a difference for system states. Except for level "not severe", propose a fix, which could be concrete for this diagram, a modelling guideline, or a convention.

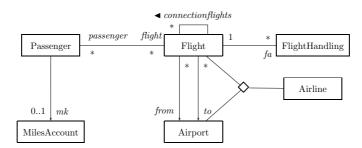


Figure 1: Travelling Domain

# Exercise 2 (4/20 Points)

Consider the class diagram in Figure 2.

The class diagram seems to capture information about teams in a league. Assume that the diagram models a particular league where there is the (admittedly strange) rule saying that a player is not allowed to be the goalkeeper ("goalie") in more than 2 years. In order to reflect these rules in the diagram, a modeler proposes to change the multiplicity of the unnamed association accordingly. Please carry out the change and discuss whether the change has the desired effect, that is, that exactly those system states induced by the class diagram in Figure 2 are consistent that are also respecting the rule.

If you think that the proposal doesn't have the desired effect: do you have an own proposal to fix the issue?

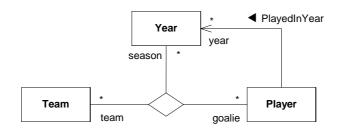


Figure 7.21 - Binary and ternary associations

Figure 2: League [OMG, 2007, 44].

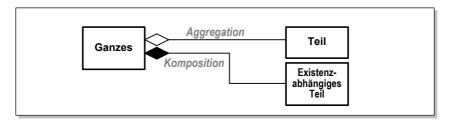


Figure 3: Aggregation and composition. [Oestereich, 2006]

Exercise 3 (4/20 Points)

In addition to the decorations of association ends discussed in the lecture, UML admits at most one end to be decorated with a hollow or solid "diamond", to indicate "aggregation" and "composition" (cf. Figure 3).

Integrate the semantics of aggregation and composition into the course's formal framework.

Hint: That is, first assess what has to be covered (name it, cite it from the standard) and briefly explain its informal semantics as given by the standard.

Recall that we've seen that different "UML things" are of different semantical relevance: it ranges from, e.g., attribute types with prominent semantical relevance, over activeness which we postponed, to reading direction of association names which we don't even represent in the abstract syntax because of its weak semantical relevance.

Discuss into which class of relevance you think aggregation/composition belongs and treat it accordingly. For example, if you opt for prominent semantical relevance, you may have to extend the definition of signatures, to define the mapping from diagram to your extended signature, think about the impact on OCL and well-typedness etc.

Exercise 4 (4/20 Points)

In some older UML textbooks one finds the claim that the two class diagrams shown in Figure 4(a) Figure 4(b) are equivalent. Discuss this claim.

Hint: Discuss the claim of semantical equivalence in the course's formal framework with the extended system states from Lecture 07/08. To be equivalent formally means that the induced set of system states




Figure 4: Bidirectional vs. unidirectional links.

```
class A {
   public void doA(B b) {b.doB();}
   private A itsA;
}
   private B itsB;
   public void doC() {itsA.doA(itsB);}

class B {
   public void doB() {;}
}
```

Figure 5: Java program.

is the same when using the same domain. One way to prove that diagrams are not equivalent formally is to give an OCL constraint which is satisfied by all (complete) object diagrams of one but not the other. If you follow the claim that the figures are equivalent formally, sketch a proof and discuss whether there are, e.g., still differences in pragmatics.

Exercise 5 (4/20 Points)

Propose a UML model corresponding to the Java program [Stevens, 2002] in Figure 5.

Hint: As always, explain your model, discuss your choices, etc. That is, if you follow the proposal of [Stevens, 2002], explain why you do so, if not, why not. Please in particular address the fact that one can identify different "qualities" of relations between objects at run-time. For instance, compare the one between C and B, or the one between B and A when doA() is called.

## References

[Oestereich, 2006] Oestereich, B. (2006). Analyse und Design mit UML 2.1, 8. Auflage. Oldenbourg, 8. edition.

[OMG, 2007] OMG (2007). Unified modeling language: Superstructure, version 2.1.2. Technical Report formal/07-11-02.

[Stevens, 2002] Stevens, P. (2002). On the interpretation of binary associations in the Unified Modelling Language. *Journal of Software and Systems Modeling*, 1(1).