Software Design, Modelling and Analysis in UML

Lecture 1: Introduction

2013-10-21

Prof. Dr. Andreas Podelski, Dr. Bernd Westphal

Albert-Ludwigs-Universität Freiburg, Germany

Contents & Goals

This Lecture:

- Educational Objectives: After this lecture you should
 - be able to explain the term model.
 - know the idea (and hopes and promises) of model-based SW development.
 - be able to explain how UML fits into this general picture.
 - know what we'll do in the course, and why.
 - thus be able to decide whether you want to stay with us...

Content:

- Analogy: Model-based/-driven development by construction engineers.
- Software engineers: "me too" Model-based/-driven Software Engineering.
- UML Mode of the Lecture: Blueprint.
- Contents of the course
- Formalia

Modelling

- 1 - 2013-10-21 - main -

3/40

Disclaimer

- The following slides may raise thoughts such as:
 - "everybody knows this",
 - "completely obvious",
 - "trivial",
 - "clear",
 - "irrelevant",
 - "oversimplified"
 - . . .

Which is true, in some sense,

• but: "everybody" is a strong claim, and I want to be **sure** that this holds for the audience from now on.

In other words: that we're talking about the same things.

An Analogy: The House-Building Problem (Oversimplified)

Given a set of Requirements, such as:

- The house shall fit on the given piece of land.
- Each room shall have a door, the doors shall open.
- The given furniture shall fit into the living room.
- The bathroom shall have a window.
- The cost shall be in budget.

Wanted: a house which satisfies the requirements.

Now, strictly speaking, a house is a complex system:

- Consists of a huge number of bricks.
- Consists of subsystems, such as windows.
- Water pipes and wirings have to be in place.
- Doors have to open consistently.
- Floors depend on each other (load-bearing walls).
- . .

How do construction engineers handle this complexity...?

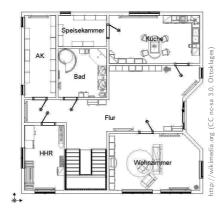
5/40

Approach: Floorplan

1. Requirements

- Shall fit on given piece of land.
- Each room shall have a door.
- Furniture shall fit into living room.
- Bathroom shall have a window.
- Cost shall be in budget.

2. Design



3. System



http://wikimedia.or (CC nc-sa 3.0, Bobthebuilder82)

Observation: Floorplan abstracts from, e.g., ...

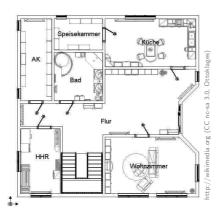
- kind, number, and placement of bricks,
- water pipes/wiring, and
- subsystem details (e.g., window style),

Approach: Floorplan

1. Requirements

- Shall fit on given piece of land.
- Each room shall have a door.
- Furniture shall fit into living room.
- Bathroom shall have a window.
- Cost shall be in budget.

2. Design



3. System



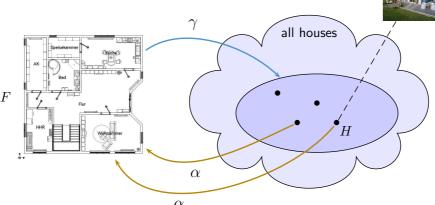
http://wikimedia.org (CC nc-sa 3.0, Bobthebuilder82)

Observation: Floorplan preserves, e.g., ...

- house and room extensions (to scale),
- presence/absence of windows and doors,
- placement of subsystems (such as windows).

6/40

Floorplan as an Abstraction



- Floorplan F denotes a set $\gamma(F)$ of houses (concretisations of F), which differ, e.g. in colour of bricks, or making of windows.
- \bullet Floorplan F represents house H according to abstraction $\alpha.$
- By adding information to F (such as making of windows), we can narrow down $\gamma(F)$.

What is it good for? Build by Plan.

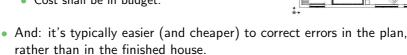
• As said before, the floorplan abstraction α preserves some properties. For instance, we have:

Room R has window in H if and only if R-representation in $\alpha(H)$ has window.

• And we have the general rule:

If a house H' is (or: will have been) built according to plan F, and if plan F has property ϕ , and if α/γ preserve this property, then H' has (or: will have) property ϕ .

- So we can answer some questions about H
 before even building it, e.g.:
 - Bathroom shall have a window.
 - Shall fit on given piece of land.
 - Each room shall have a door.
 - Furniture shall fit into living room.
 - Cost shall be in budget.





8/40

"Silver Bullet" or Can Anything Go Wrong...?

• If the requirements are already **contradictory** (or **inconsistent**), then there is **no sense** in drawing a plan.

Example:

- The house shall fit on the given piece of land.
- The given furniture shall fit into the living room.

What if the land is 10m narrow and the couch is 11m imes 11m?

- Given: a house.
- Wanted: a concise description for potential buyers.
- Approach: draw a floorplan.





Distinguish:

- Sometimes the plan F is **first**, and the realisation $H \in \gamma(F)$ comes later.
- Sometimes the realisation H is **first**, and the "plan" $F = \alpha(H)$ comes later.

10/40

What's the Essence?

Definition. [Folk] A model is an abstract, formal, mathematical representation or description of structure or behaviour of a (software) system.

Definition. [Glinz, 2008, 425]

A model is a concrete or mental image (Abbild) of something or a concrete or mental archetype (Vorbild) for something.

Three properties are constituent:

- (i) the image attribute (Abbildungsmerkmal), i.e. there is an entity (called original) whose image or archetype the model is,
- (ii) the reduction attribute (Verkürzungsmerkmal), i.e. only those attributes of the original that are relevant in the modelling context are represented,
- (iii) the pragmatic attribute, i.e. the model is built in a specific context for a specific purpose.

- 1 - 2013-10-21 - Smodel -

Model-Based/-Driven Software Engineering

1 - 2013-10-21 - main -

12/40

Software System (Very Abstract View)

We see software M as a transition system.

- It has a (possibly infinite) set of states S,
- (structure)

- an initial state s_0 , and
- ullet a (possibly L-labelled) transition relation

$$\rightarrow \subseteq S \times L \times S$$
. (behaviour)

Software may have infinite and finite runs, i.e. sequences of consecutive states.

The software engineering problem:

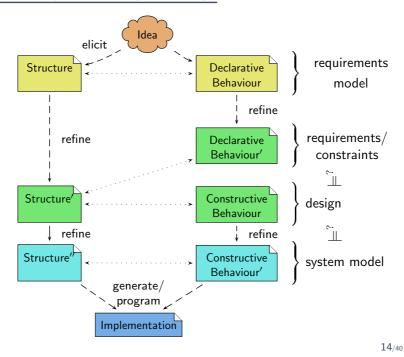
- Given: informal requirements φ .
- Desired: correct software, i.e. software M such that M satisfies φ .

Two prominent obstacles:

- \bullet Getting φ formal in order to reason about φ and M, e.g. prove M correct.
- ullet M typically too large to "write it down" at once.

1 - 2013-10-21 - Smbse -

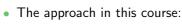
Model-Driven Software Engineering



Needed: A Modelling Language for SW-Engineering

What would be a "from scratch" approach?

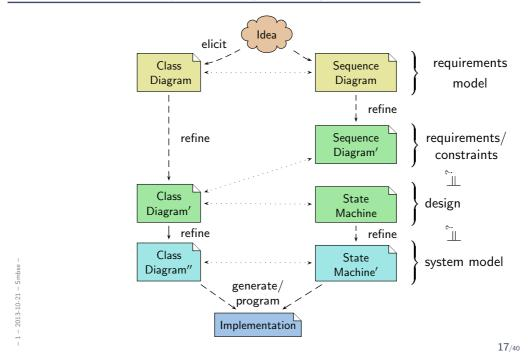
- (i) Define a formal language to define requirements and designs.
- (ii) Equip it with a formal semantics.
- (iii) Define consistency/satisfaction relation in terms of semantics.



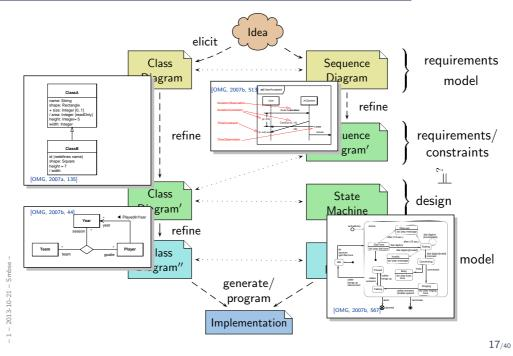
- (i) Introduce a common semantical domain what is a very abstract mathematical characterisation of **object based transitions systems?**Why? Because in the end SW-Engineering is about the **creation** of (object based) transitions systems and Modeling is about **describing** them.
- (ii) Take (a fragment of) the visual formal language UML as syntax.
- (iii) Introduce an abstract mathematical representation of diagrams.

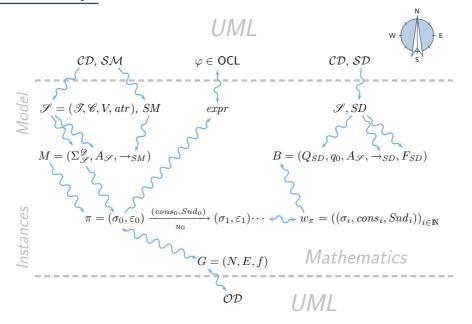
 Why? Because it is easier to handle than "pictures"; it abstracts from details such as graphical layout (which don't contribute to the semantics—note: in floor plans it does).
- (iv) Study the **UML** standard documents for the **informal semantics**.
- (v) Define a mapping from (abstract representations of) diagrams to the semantical domain: assign meaning to diagrams.
- (vi) Define (in terms of the meaning) when a diagram is, e.g., consistent.

Model-Driven Software Engineering with UML



Model-Driven Software Engineering with UML





18/40

UML Mode

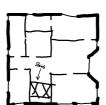
Consequences of the Pragmatic Attribute

Recall [Glinz, 2008, 425]:

[...] (iii) the pragmatic attribute, i.e. the model is built in a specific context for a specific purpose.

Examples for context/purpose:

Floorplan as sketch:



Floorplan as blueprint:



Floorplan as program:



With UML it's the Same [http://martinfowler.com/bliki]

Actually, the last slide is inspired by Martin Fowler, who puts it like this:

"[...] people differ about what should be in the UML because there are differing fundamental views about what the UML should be.

I came up with three primary classifications for thinking about the UML: UmlAsSketch, UmlAsBlueprint, and UmlAsProgrammingLanguage. ([...] S. Mellor independently came up with the same classifications.)

So when someone else's view of the UML seems rather different to yours, it may be because they use a different UmlMode to you."

Claim:

- And this not only applies to UML as a language (what should be in it?)
- but at least as well to individual UML models.

Sketch

CI

In this UmlMode developers use the UML to help communicate some aspects of a system. [...]

Sketches are also useful in documents, in which case the focus is communication rather than completeness. [...]

The tools used for sketching are lightweight drawing tools and often people aren't too particular about keeping to every strict rule of the UML. Most UML diagrams shown in books, such as mine, are sketches.

Their emphasis is on selective communication rather than complete specification.

Hence my sound-bite "comprehensiveness is the enemy of comprehensibility"

Blueprint

[...] In forward engineering the idea is that blueprints are developed by a designer whose job is to build a detailed design for a programmer to code up. That design should be sufficiently complete that all design decisions are laid out and the programming should follow as a pretty straightforward activity that requires little thought. [...] Blueprints require much more sophisticated tools than sketches in order to handle the details required for the task. [...]

Forward engineering tools support diagram drawing and back it up with a repository to hold the information. [...]

ProgrammingLanguage

If you can detail the UML enough, and provide semantics for everything you need in software, you can make the UML be your programming language.

Tools can take the UML

diagrams you draw and compile them into executable code.

The promise of this is that UML is a higher level language and thus more productive than current programming languages.

The question, of course, is whether this promise is true. I don't believe that graphical programming will succeed just because it's graphical. [...]

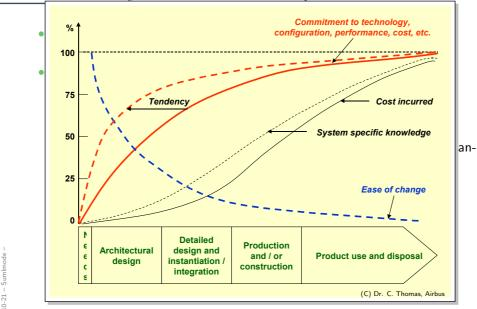
21/40

UML-Mode of the Lecture: As Blueprint

- The "mode" fitting the lecture best is AsBlueprint.
- The purpose of the lecture's formal semantics is:
 - to be precise to avoid misunderstandings.
 - to allow formal analysis of consistency/implication on the design level — find errors early.

while being consistent with the (informal semantics) from the standard [OMG, 2007a, OMG, 2007b] as far as possible.

UML-Mode of the Lecture: As Blueprint



22/40

UML-Mode of the Lecture: As Blueprint

- The "mode" fitting the lecture best is AsBlueprint.
- The purpose of the lecture's formal semantics is:
 - to be precise to avoid misunderstandings.
 - to allow formal analysis of consistency/implication on the design level — find errors early.

while being consistent with the (informal semantics) from the standard [OMG, 2007a, OMG, 2007b] as far as possible.

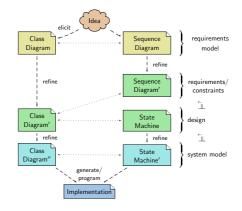
Plus:

- Being precise also helps for mode AsSketch:
 it should be easier to "fill in" missing parts or resolve inconsistencies.
- Lecture serves as a starting point to define your semantics for your context/purpose (maybe obtaining a Domain Specific Language).
- Lecture could be worked out into mode AsProgrammingLanguage.

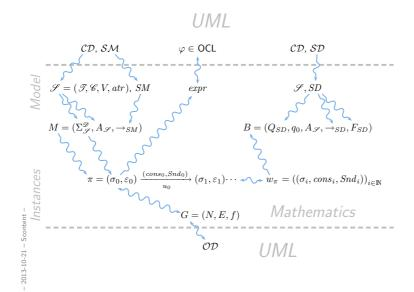
Table of Contents

 Motivation and Overview 	(VL 01
 Semantical Domain 	(VL 02
• OCL	(VL 03
 Object Diagrams 	(VL 04
 Modelling Structure: Class Diagrams 	(VL 05-09
 Modelling Behaviour 	
 Constructive: State Machines 	(VL 10–15
Reflective: Live Sequence Charts	(VL 16–18
 Inheritance 	(VL 19-20
 Meta-Modeling 	(VL 21
 Putting it all together: MDA, MDSE 	(VL 22

(VL 22)



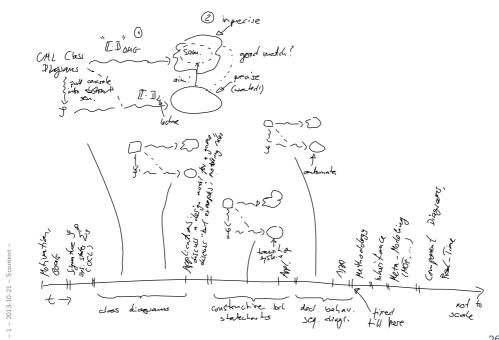
Course Path: Over Map



- Motivation
- Semantical Domain
- OCL
- Object Diagrams
- Class Diagrams
- State Machines
- Live Sequence Charts
- Inheritance
- Meta-Modeling
- MDA, MDSE
- Components
- Real-Time

25/40

Course Path: Over Time



26/40

Everything else, including

• Development Process

UML is only the language for artefacts. But: we'll discuss exemplarily, where in an abstract development process which means could be used.

• How to come up with a good design

UML is only the language to write down designs. But: we'll have a couple of examples.

• Requirements Management

Versioning, Traceability, Propagation of Changes.

• Every little bit and piece of UML

Boring. Instead we learn how to read the standard.

• Object Oriented Programming

Interesting: inheritance is one of the last lectures.

27/40

Formalia

1 - 2013-10-21 - Scontent -

Formalia: Event

Lecturer: Dr. Bernd Westphal

• Support: Rebecca Albrecht

Homepage:

http://swt.informatik.uni-freiburg.de/teaching/WS2013-14/sdmauml

- Questions:
 - "online":
 - (i) ask immediately or in the break
 - "offline":
 - (i) try to solve yourself
 - (ii) discuss with colleagues
 - (iii) Exercises: contact tutor by mail (cf. homepage)
 - Rest: contact lecturer by mail (cf. homepage) or just drop by: Building 52, Room 00-020

29/40

Formalia: Lectures

- Course language: English
 (slides/writing, presentation, questions/discussions)
- Presentation:

half slides/half on-screen hand-writing — for reasons

- Script/Media:
 - slides with annotations on **homepage**, 2-up for printing, typically soon **after** the lecture
 - recording on eLectures portal with max. 1 week delay (link on **homepage**)
- Interaction:

absence often moaned but **it takes two**, so please ask/comment immediately.

-1 - 2013 - 10 - 21 - S1

Formalia: Dates/Times

Location:

• Monday, Wednesday: here (building 51, room 01-034)

Schedule:

```
Week N.
                          10-12 lecture A2
               Monday,
               Wednesday, 10-12 lecture A3
Week N+1,
                                           (exercises A early submission)
              Monday,
                          10–12 lecture B1 (exercise sheet B online)
               Wednesday, 10:00
                                           (exercises A late submission)
                          10-12 tutorial A
Week N+2,
              Monday,
                          10-12 lecture B2
               Wednesday, 10-12 lecture B3
Week N+3,
              Monday,
                          10:00
                                           (exercises B early submission)
                          10–12 lecture C1 (exercise sheet C online)
               Wednesday, 10:00
                                           (exercises B late submission)
                          10-12 tutorial B
```

With a prefix of lectures, see homepage for details.

31/40

Formalia: Exercises and Tutorials

Schedule/Submission:

- hand-out/online on Monday before lecture,
 early turn in on following Monday by 10:00 local time
 regular turn in on following Wednesday by 10:00 local time
- should work in groups of approx. 3, clearly give names on submission
- please submit electronically by Mail to R. Albrecht and B. Westphal (cf. homepage); paper submissions are tolerated
- Rating system: "most complicated rating system ever"
 - Admission points (good-will rating, upper bound)
 ("reasonable proposal given student's knowledge before tutorial")
 - Exam-like points (evil rating, lower bound)

 ("reasonable proposal given student's knowledge after tutorial")

10% bonus for early submission.

- Tutorial: Plenary.
 - Together develop one good proposal, starting from discussion of the early submissions (anonymous).

-1 - 2013 - 10 - 21 - Sf

- 1 - 2013-10-21 - Sformalia -

• Break:

• We'll have a 10 min. break in the middle of each event from now on, unless a majority objects now.

1 - 2013-10-21 - Sformalia -

33/40

Formalia: Exam

• Exam Admission:

Achieving 50% of the regular **admission points** in total is **sufficient** for admission to exam.

Typically, 20 regular admission points per exercise sheet.

• Exam Form:

- oral for BSc and on special demand,
- written for everybody else (if sufficiently many candidates remain).

Scores from the exercises do not contribute to the final grade.

• Mid-term Evaluation:

- We will have a mid-term evaluation (early December, roughly 1/3 of the course's time).
- If you decide to leave the course earlier you may want to do us a favour and tell us the reasons by participating in the mid-term evaluation (will be announced on homepage).
- Note: we're always interested in comments/hints/proposals/wishes/...

concerning form or content.

Feel free to approach us (tutors, me) in any form. We don't bite.

35/40

Literature

- 2013-10-21 - Sformalia -

Literature: UML

- OMG: Unified Modeling Language Specification, Infrastructure, 2.1.2
- OMG: Unified Modeling Language Specification, Superstructure, 2.1.2
- OMG: Object Constraint Language Specification, 2.0
 All three: http://www.omg.org (cf. hyperlinks on course homepage)
- A. Kleppe, J. Warmer: The Object Constraint Language, Second Edition, Addison-Wesley, 2003.
- D. Harel, E. Gery: Executable Object Modeling with Statecharts, IEEE Computer, 30(7):31-42, 1997.
- B. P. Douglass: Doing Hard Time, Addison-Wesley, 1999.
- B. P. Douglass: ROPES: Rapid Object-Oriented Process for Embedded Systems, i-Logix Inc., Whitepaper, 1999.
- B. Oesterreich: Analyse und Design mit UML 2.1,
 - 8. Auflage, Oldenbourg, 2006.
- H. Stoerrle: UML 2 für Studenten, Pearson Studium Verlag, 2005.

37/40

Literature: Modelling



- W. Hesse, H. C. Mayr: Modellierung in der Softwaretechnik: eine Bestandsaufnahme, Informatik Spektrum, 31(5):377-393, 2008.
- O. Pastor, S. Espana, J. I. Panach, N. Aquino: Model-Driven Development, Informatik Spektrum, 31(5):394-407, 2008.
- M. Glinz: Modellierung in der Lehre an Hochschulen: Thesen und Erfahrungen, Informatik Spektrum, 31(5):408-424, 2008.

http://www.springerlink.com/content/0170-6012

 U. Kastens, H. Kleine Büning: Modellierung – Grundlagen und Formale Methoden, 2. Auflage, Hanser-Verlag, 2008.

1 - 2013-10-21 - Slit -

Questions?

1 - 2013-10-21 - main -

39/40

References

[Dobing and Parsons, 2006] Dobing, B. and Parsons, J. (2006). How UML is used. *Communications of the ACM*, 49(5):109–114.

[Glinz, 2008] Glinz, M. (2008). Modellierung in der Lehre an Hochschulen: Thesen und Erfahrungen. *Informatik Spektrum*, 31(5):425–434.

[OMG, 2007a] OMG (2007a). Unified modeling language: Infrastructure, version 2.1.2. Technical Report formal/07-11-04.

[OMG, 2007b] OMG (2007b). Unified modeling language: Superstructure, version 2.1.2. Technical Report formal/07-11-02.

- 2013-10-21 - main -