## Software Design, Modelling and Analysis in UML

## Lecture 1: Introduction

2014-10-21

Prof. Dr. Andreas Podelski, Dr. Bernd Westphal

Albert-Ludwigs-Universität Freiburg, Germany

# 1 - 2014-10-21 - Sprelim -

#### Contents & Goals

#### This Lecture:

- Educational Objectives: After this lecture you should
  - be able to explain the term model.
  - know the idea (and hopes and promises) of model-based SW development.
  - be able to explain how UML fits into this general picture.
  - know what we'll do in the course, and why.
  - thus be able to decide whether you want to stay with us...

#### Content:

- Analogy: Model-based/-driven development by construction engineers.
- Software engineers: "me too" Model-based/-driven Software Engineering.
- UML Mode of the Lecture: Blueprint.
- Contents of the course
- Formalia

## Modelling

#### Disclaimer

- The following slides may raise thoughts such as:
  - "everybody knows this",
  - "completely obvious",
  - "trivial",
  - $\bullet$  "clear",
  - "irrelevant",
  - "oversimplified"
  - . . .

#### Which is true, in some sense,

 but: "everybody" is a strong claim, and I want to be sure that this holds for the audience from now on.

In other words: that we're talking about the same things.

## 1 - 2014-10-21 - Smodel -

#### An Analogy: The House-Building Problem (Oversimplified)

#### Given a set of Requirements, such as:

- The house shall fit on the given piece of land.
- Each room shall have a door, the doors shall open.
- The given furniture shall fit into the living room.
- The bathroom shall have a window.
- The cost shall be in budget.

**Wanted**: a house which satisfies the requirements.

Now, strictly speaking, a house is a complex system:

- Consists of a huge number of bricks.
- Consists of subsystems, such as windows.
- Water pipes and wirings have to be in place.
- Doors have to open consistently.
- Floors depend on each other (load-bearing walls).
- . . .

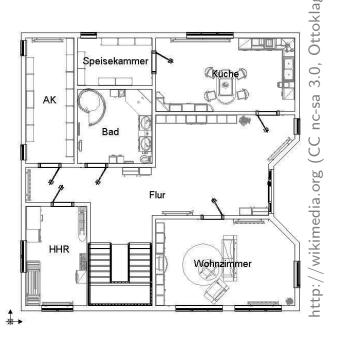
How do construction engineers handle this complexity...?

## Approach: Floorplan

#### 1. Requirements

- Shall fit on given piece of land.
- Each room shall have a door.
- Furniture shall fit into living room.
- Bathroom shall have a window.
- Cost shall be in budget.

#### 2. Design



#### 3. System



http://wikimedia.org (CC nc-sa 3.0, Bobthebuilder82)

#### Observation: Floorplan abstracts from certain system properties, e.g. . . .


- kind, number, and placement of bricks,
- water pipes/wiring, and
- subsystem details (e.g., window style), wall decoration
- $\rightarrow$  architects can efficiently work on appropriate level of abstraction

## Approach: Floorplan

#### 1. Requirements

- Shall fit on given piece of land.
- Each room shall have a door.
- Furniture shall fit into living room.
- Bathroom shall have a window.
- Cost shall be in budget.

#### 2. Design



#### 3. System



http://wikimedia.org (CC nc-sa 3.0, Bobthebuilder82)

#### Observation: Floorplan preserves/determines certain system properties, e.g.,

- house and room extensions (to scale),
- presence/absence of windows and doors,
- placement of subsystems (such as windows).
- $\rightarrow$  find design errors before building the system (e.g. bathroom windows)

## - 2014-10-21 - Smodel

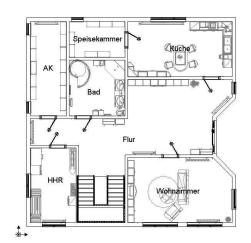
### Important Ingredient: Floorplans Have Precise Meaning

- Let floorplan F be an element of a floorplanning language  $\mathcal{F}$ .
- Let  $\phi$  be a property in some requirement specification language  $\Phi.$
- Wanted: notions of
  - (i)  $H \models F$  house H is **built according to plan** F,
  - (ii)  $F \models \phi$  plan F has property  $\phi$ ,
  - (iii) plan F preserves/determines property  $\phi$ , i.e.

$$\forall H \models F \bullet F \models \phi \iff H \models \phi.$$

(i)–(iii) [more or less] given for floorplans and houses;  $F \models \phi$  avoids  $H \not\models \phi$ .

- Shall fit on given piece of land.
- Each room shall have a door.
- Furniture shall fit into living room.
- Bathroom shall have a window.
- Cost shall be in budget.

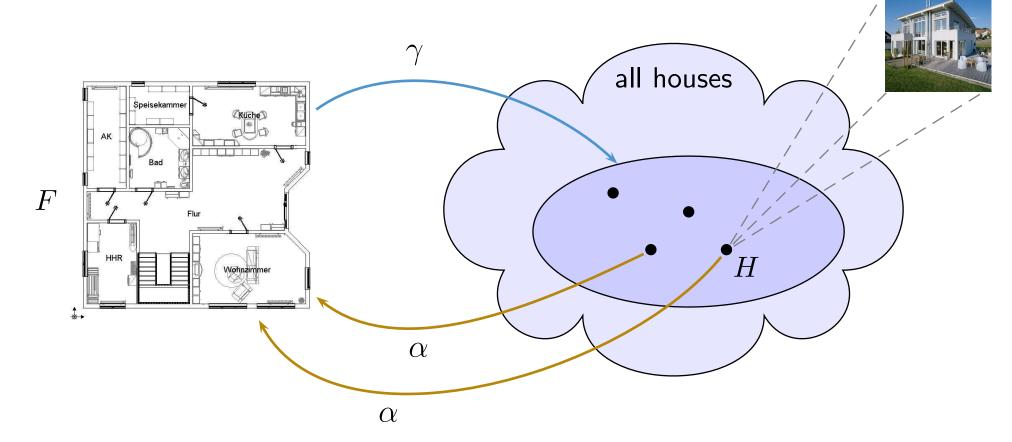




## | - 2014-10-21 - Smodel -

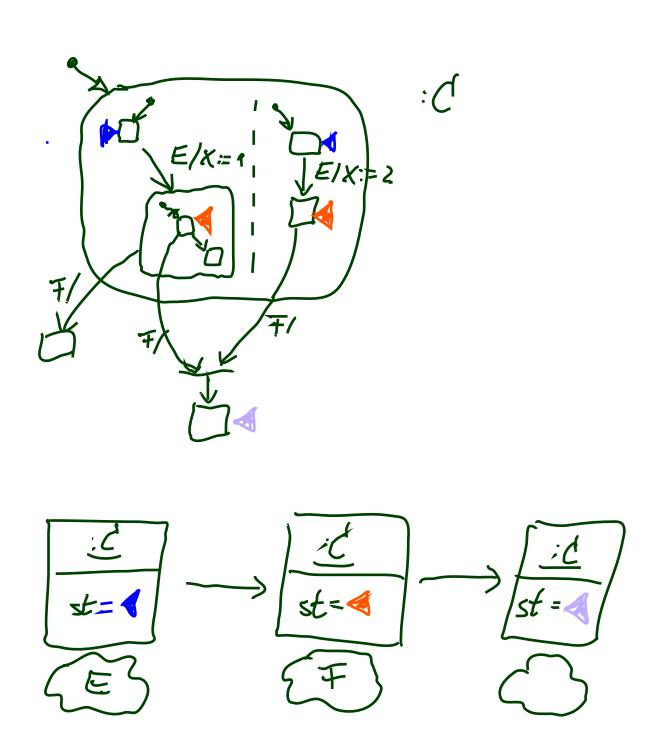
### In Other Words: Floorplan as an Abstraction

Floorplan F denotes a set  $\gamma(F)$  of houses (concretisations of F), which differ, e.g. in colour of bricks, or making of windows.



Floorplan F represents house H according to abstraction  $\alpha$ .

• Note: by adding information to F (such as making of windows), we can narrow down  $\gamma(F)$ .

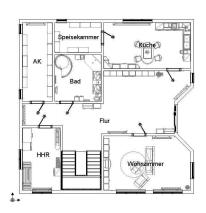


## - 2014-10-21 - Smodel -

## Good for Anything Else? Documentation.

- Given: a house.
- Wanted: a concise description for potential buyers.
- Approach: draw a floorplan.





#### Distinguish:

- Sometimes the plan F is **first**, and the realisation  $H \in \gamma(F)$  comes **later**.
- Sometimes the realisation H is **first**, and the "plan"  $F = \alpha(H)$  comes **later**.

## 1 - 2014-10-21 - Smodel

## Note: Requirements Should be Consistent.

If the requirements are already contradictory (or inconsistent),
 then there is no sense in drawing a floorplan.

#### **Example:**

- The house shall fit on the given piece of land.
- The given furniture shall fit into the living room.

What if the land is 10m narrow, the couch is  $11m \times 11m$ , and the rooms (as usual) 2.5m high...?

#### What's the Essence?

**Definition.** [Folk] A model is an abstract, formal, mathematical representation or description of structure or behaviour of a (software) system.

#### Definition. [Glinz, 2008, 425]

A model is a concrete or mental image (Abbild) of something or a concrete or mental archetype (Vorbild) for something.

Three properties are constituent:

- (i) the image attribute (Abbildungsmerkmal), i.e. there is an entity (called original) whose image or archetype the model is,
- (ii) the reduction attribute (Verkürzungsmerkmal), i.e. only those attributes of the original that are relevant in the modelling context are represented,
- (iii) the pragmatic attribute, i.e. the model is built in a specific context for a specific purpose.

### Model-Based/-Driven Software Engineering

## 1 - 2014-10-21 - Smbse

## Software System (Very Abstract View)

We see **software** M as a **transition system**.

It has a (possibly infinite) set of states S,

(structure)

- an initial state  $s_0$ , and
- a (possibly L-labelled) transition relation

$$\rightarrow \subseteq S \times L \times S$$
. (behaviour)

Software may have infinite and finite **runs**, i.e. inital and consecutive sequences of states  $s_0 \xrightarrow{l_1} s_1 \xrightarrow{l_2} s_2 \dots$ 

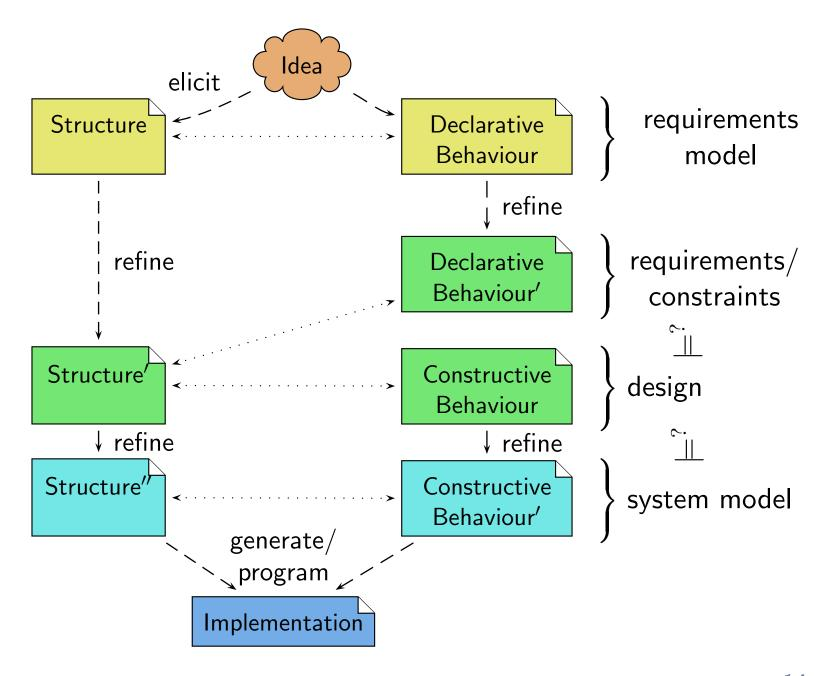
#### The software engineering problem:

- Given: informal requirements  $\varphi$ .
- Desired: correct software, i.e. software M such that M satisfies  $\varphi$ .

#### Two prominent **obstacles**:

- Getting  $\varphi$  formal in order to reason about  $\varphi$  and M, e.g. prove M correct.
- M typically too large to "write it down" at once.

## Model-Driven Software Engineering

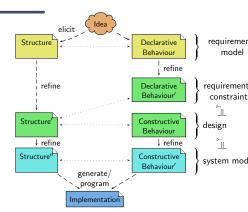


## 1 - 2014-10-21 - Smbse

#### Needed: A Modelling Language for SW-Engineering

What would be a "from scratch" approach?

- Define a formal language to define requirements and designs.
- Equip it with a formal semantics.
- Define consistency/satisfaction relation in terms of semantics.

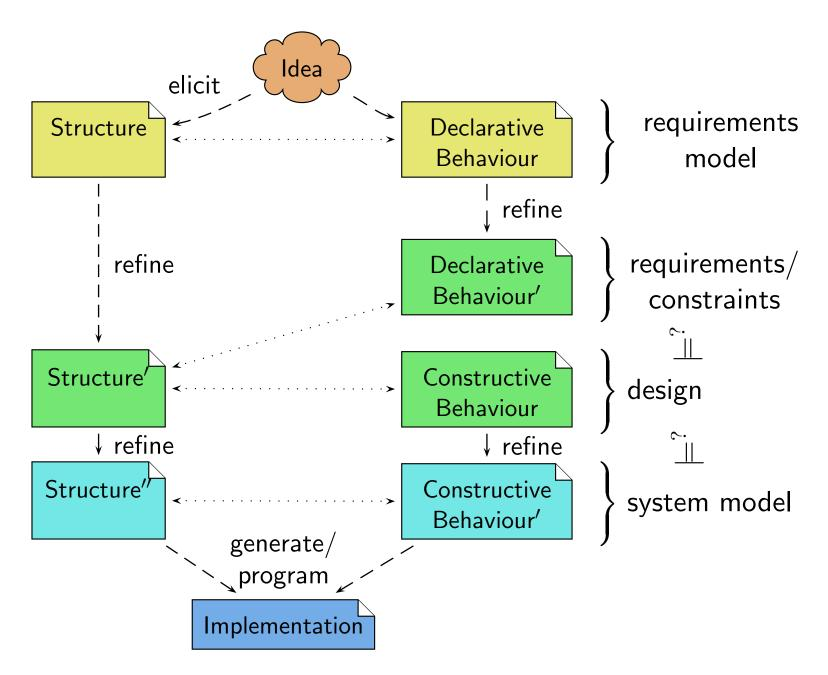


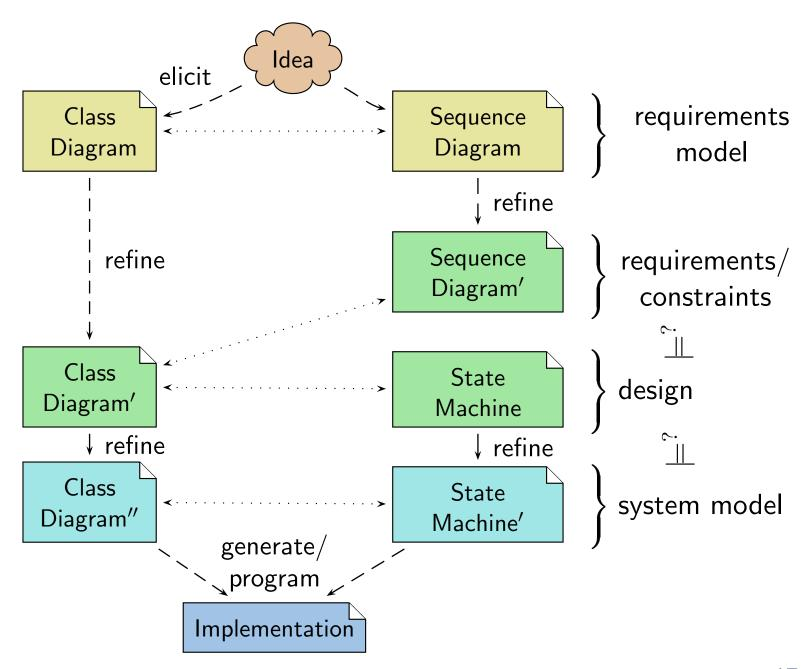
- The approach in this course:
  - (i) Introduce a common semantical domain what is a very abstract mathematical characterisation of **object based transitions systems**?

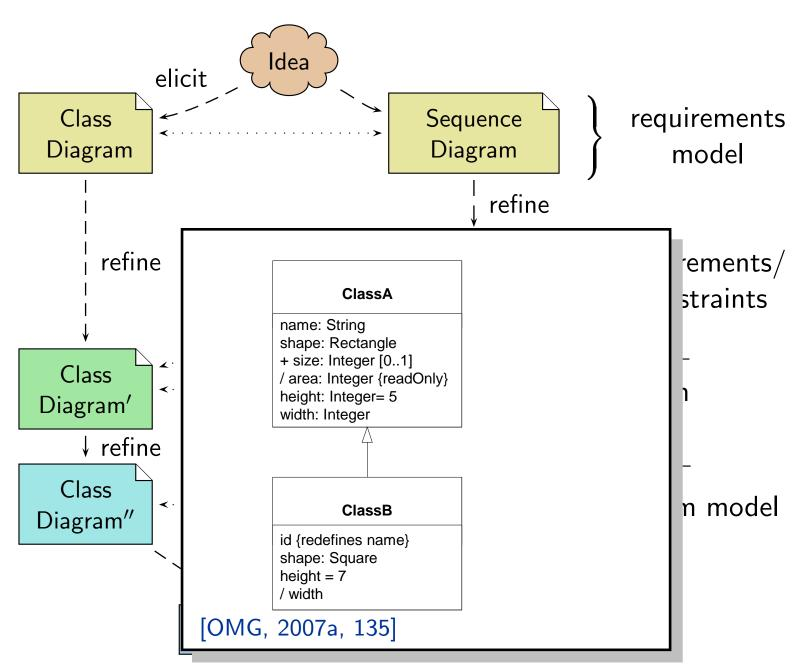
    Why? Because in the end SW-Engineering is about the creation of (object based) transitions systems and Modeling is about describing them.
  - (ii) Take (a fragment of) the visual formal language UML as syntax.
  - (iii) Introduce an abstract mathematical **representation of diagrams**.

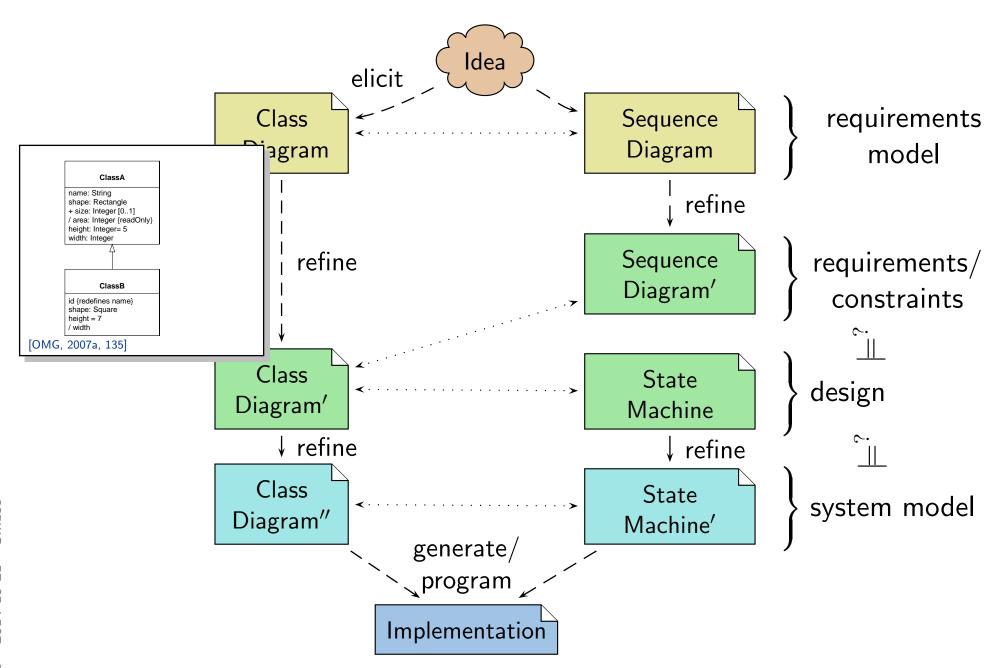
    Why? Because easier to handle than "pictures"; abstracts from details such as graphical layout (which don't contribute to the semantics note: in floor plans it does).
  - (iv) Study the UML standard documents for the informal semantics.
  - (v) Define a mapping from (abstract representations of) diagrams to the semantical domain: assign meaning to diagrams.
  - (vi) Define (in terms of the meaning) when a diagram is, e.g., consistent.

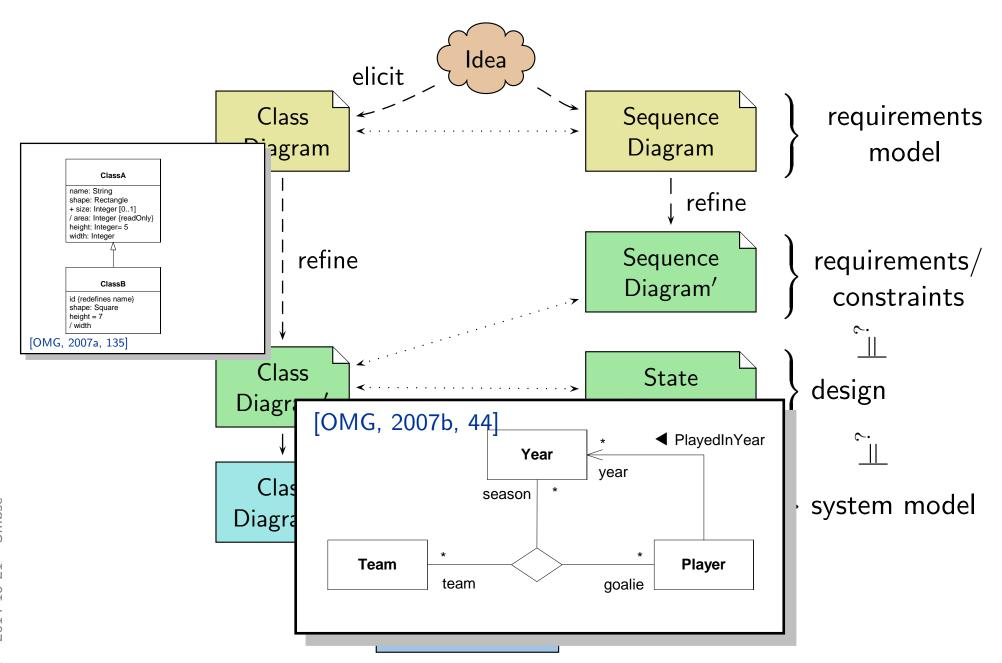
## Model-Driven Software Engineering

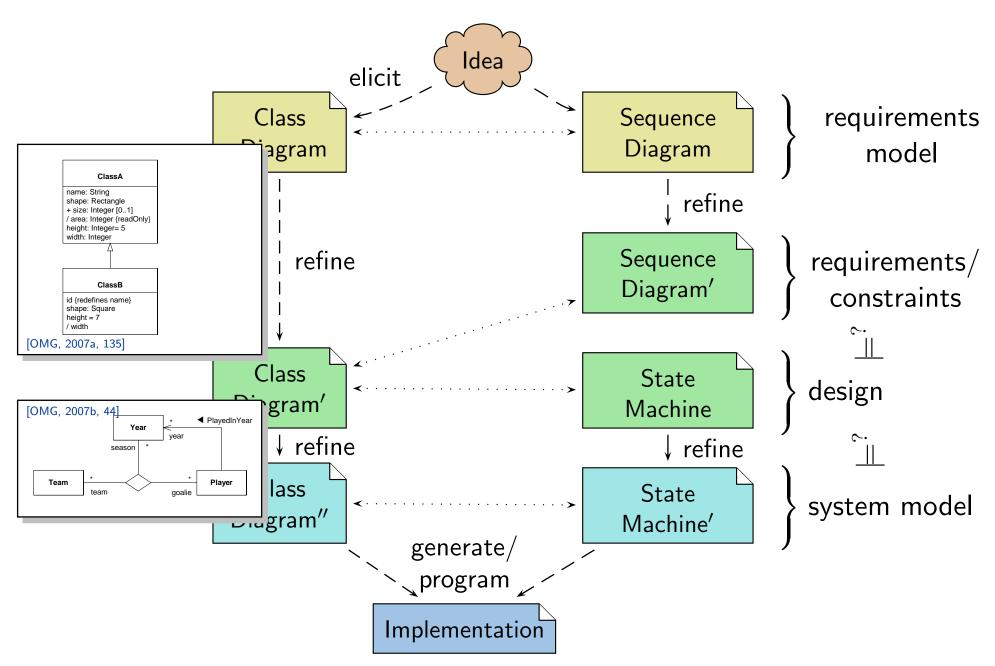


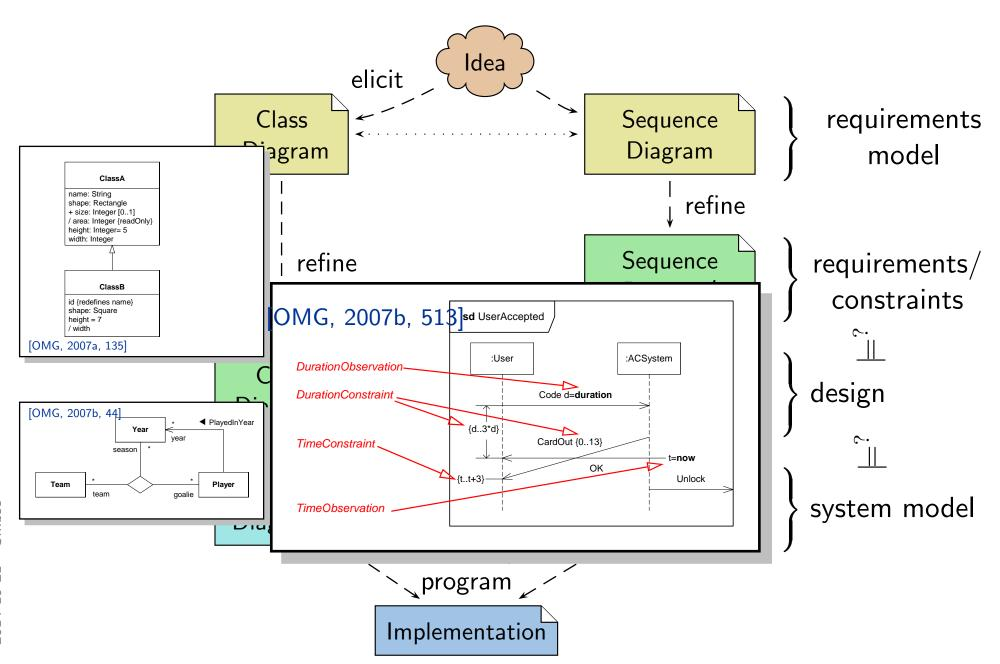


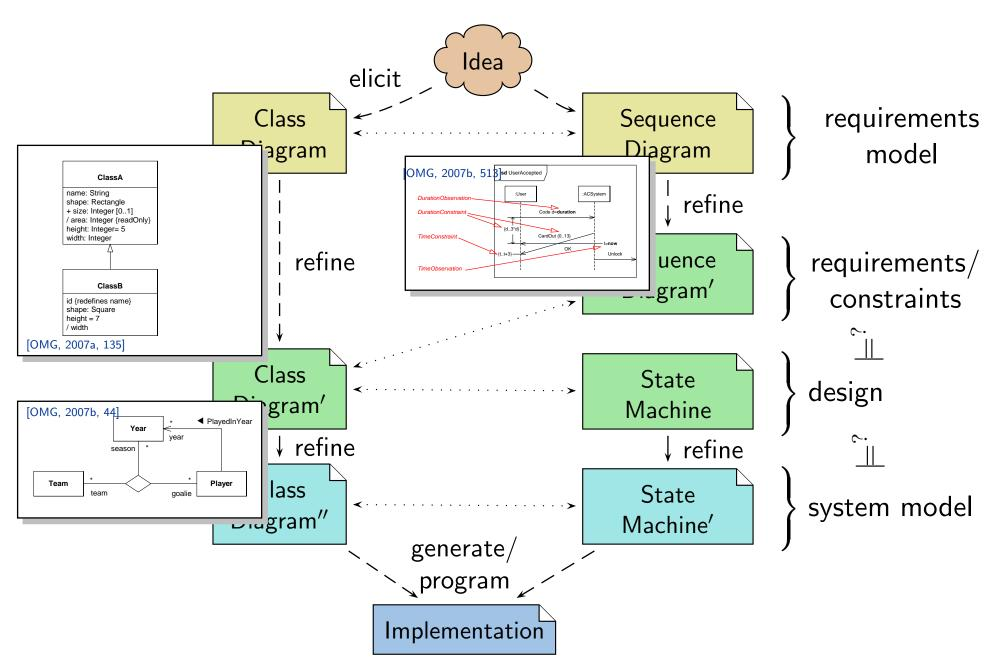


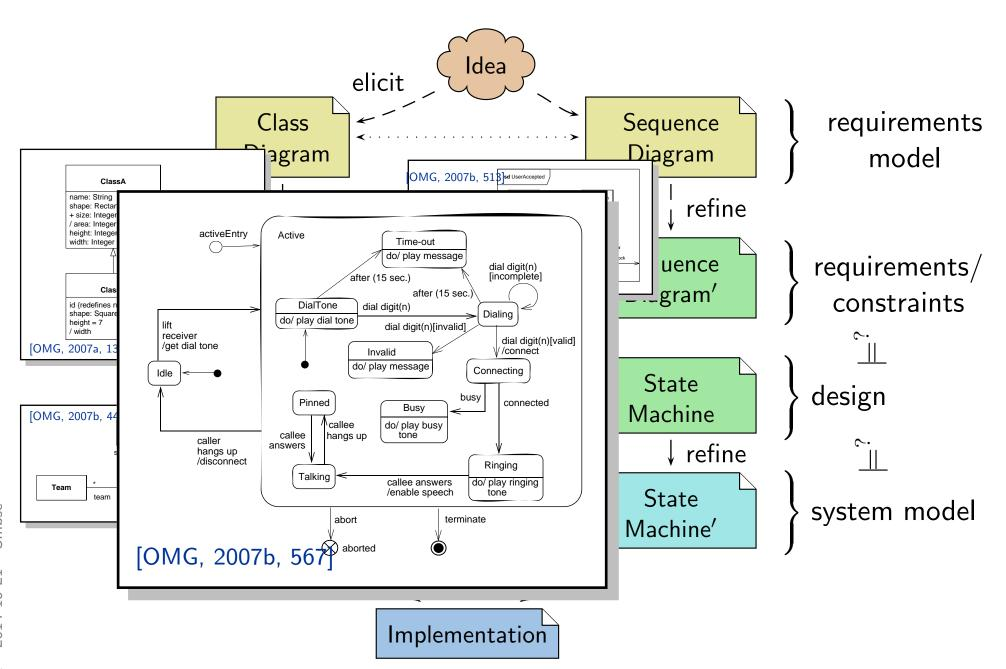


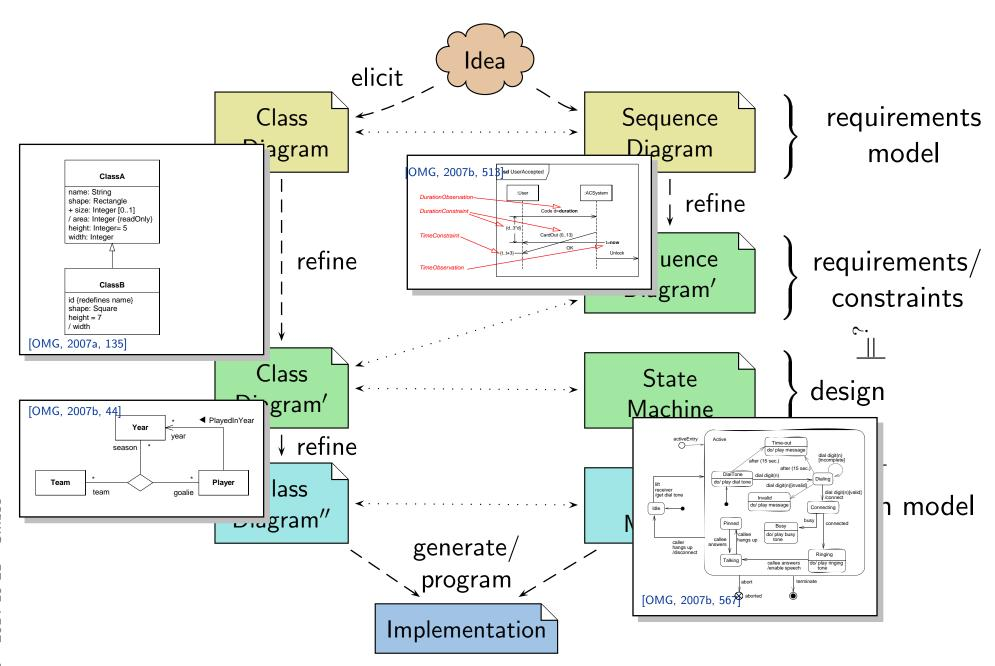




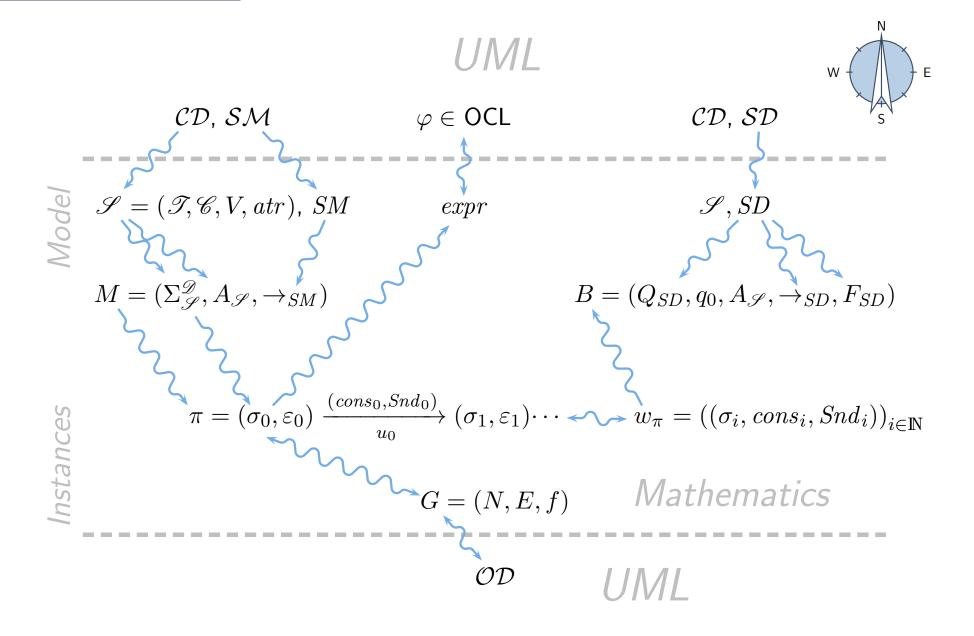








## Course Map



### UML Mode

# 1 - 2014-10-21 - SumImode

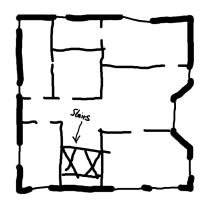
## Consequences of the Pragmatic Attribute

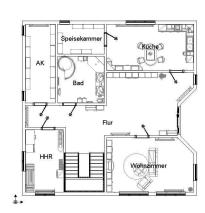
Recall [Glinz, 2008, 425]:

[...] (iii) the pragmatic attribute, i.e. the model is built in a specific context for a specific purpose.

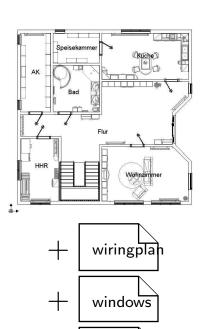
#### **Examples for context/purpose**:

#### Floorplan as sketch: Floorplan as blueprint: Flo





#### Floorplan as program:



### With UML it's the Same [http://martinfowler.com/bliki]

Actually, the last slide is inspired by Martin Fowler, who puts it like this:

"[...] people differ about what should be in the UML because there are differing fundamental views about what the UML should be.

I came up with three primary classifications for thinking about the UML:

UmlAsSketch, UmlAsBlueprint, and UmlAsProgrammingLanguage.

([...] S. Mellor independently came up with the same classifications.)

So when someone else's view of the UML seems rather different to yours, it may be because they use a different **UmlMode** to you."

#### Claim:

- And this not only applies to UML as a language (what should be in it?)
- but at least as well to individual UML models.

### With UML it's the Same [http://martinfowler.com/bliki]

#### Actua

#### Sketch

In this UmlMode developers use the UML to help communicate some aspects of a system. [...]

Sketches are also useful in documents, in which case the focus is communication ra- ther than completeness. [...]

The tools used for sketching are lightweight drawing tools and often people aren't too particular about keeping to every strict rule of the UML. Most UML diagrams shown in books, such as mine, are sketches. Their emphasis is on selective communication rather than complete specification.

Hence my sound-bite "com-

probancivanace is the anomy

Claim

- And
- but

#### Blueprint

[...] In forward engineering the idea is that blueprints are developed by a designer whose job is to build a detailed design for a programmer to code up. That design should be sufficiently complete that all design decisions are laid out and the programming should follow as a pretty straightforward activity that requires little thought. [...]

Blueprints require much more sophisticated tools than sketches in order to handle the details required for the task. [...]

Forward engineering tools support diagram drawing and back it up with a repository to hold the information [ ]

#### **ProgrammingLanguage**

If you can detail the UML enough, and provide semantics for everything you need in software, you can make the UML be your programming language.

Tools can take the UML diagrams you draw and compile them into executable code.

The promise of this is that UML is a higher level language and thus more productive than current programming languages.

The question, of course, is whether this promise is true.

I don't believe that graphical programming will succeed just because it's graphical. [...]

# 1 - 2014-10-21 - SumImode

## UML-Mode of the Lecture: As Blueprint

- The "mode" fitting the lecture best is AsBlueprint.
- The purpose of the lecture's formal semantics is:
  - to be precise to avoid misunderstandings.
  - to allow formal analysis of consistency/implication on the design level — find errors early.

while being consistent with the (informal semantics) from the standard [OMG, 2007a, OMG, 2007b] as far as possible.

#### Plus:

- Being precise also helps for mode AsSketch:
   it should be easier to "fill in" missing parts or resolve inconsistencies.
- Lecture serves as a starting point to define your semantics for your context/purpose (maybe obtaining a Domain Specific Language).
- Lecture could be worked out into mode **AsProgrammingLanguage**.

### Course Overview

## Table of Contents

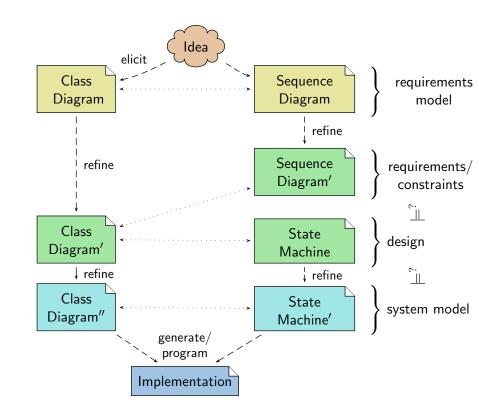
•	Motivation and Overview	(VL	01
---	-------------------------	-----	----

- Modelling Behaviour
  - Constructive: State Machines
  - Reflective:
     Live Sequence Charts (VL 16–18)


(VL 10-15)

(VL 19–20)

- Inheritance
- Meta-Modeling (VL 21)
- Putting it all together: MDA, MDSE (VL 22)

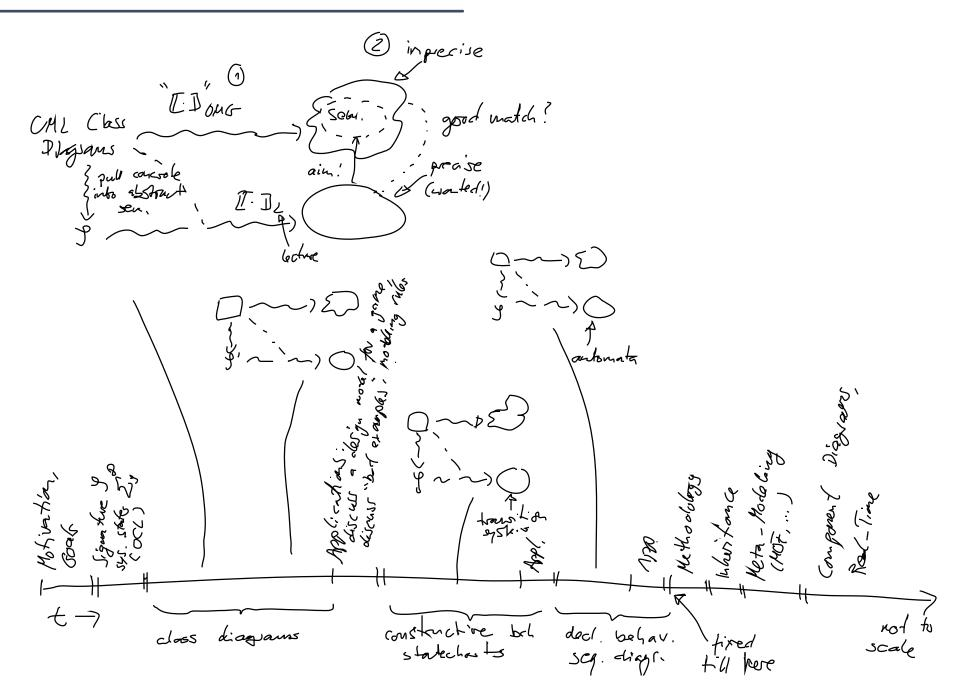


## Course Path: Over Map



- Motivation
- Semantical Domain
- OCL
- ObjectDiagrams
- Class Diagrams
- State Machines
- Live Sequence Charts
- Inheritance
- Meta-Modeling
- MDA, MDSE
- Components
- Real-Time

## Course Path: Over Time



## 1 - 2014-10-21 - Scontent -

## Table of Non-Contents

## Everything else, including

Development Process

UML is only the language for artefacts. But: we'll discuss exemplarily, where in an abstract development process which means could be used.

How to come up with a good design

UML is only the language to write down designs.

But: we'll have a couple of examples.

Requirements Management

Versioning, Traceability, Propagation of Changes.

Every little bit and piece of UML

Boring. Instead we learn how to read the standard.

Object Oriented Programming

Interesting: inheritance is one of the last lectures.

## Formalia

## 1 - 2014-10-21 - Sformalia

## Formalia: Event

- Lecturer: Dr. Bernd Westphal
- Support: ./.
- Homepage:

http://swt.informatik.uni-freiburg.de/teaching/WS2014-15/sdmauml

- Questions:
  - "online":
    - (i) ask immediately or in the break
  - "offline":
    - (i) try to solve yourself
    - (ii) discuss with colleagues
    - (iii) Exercises: contact tutor by mail (cf. homepage)
      - Rest: contact lecturer by mail (cf. homepage) or just drop by: Building 52, Room 00-020

# – 2014-10-21 – Sformalia –

## Formalia: Lectures

- Course language: English
   (slides/writing, presentation, questions/discussions)
- Presentation:
   half slides/half on-screen hand-writing for reasons
- Script/Media:
  - slides with annotations on homepage, 2-up for printing, typically soon after the lecture
  - recording on eLectures portal with max. 1 week delay (link on homepage)
- Interaction:

absence often moaned but **it takes two**, so please ask/comment immediately.

## 1 - 2014-10-21 - Sformalia -

## Formalia: Dates/Times

## • Location:

• Tuesday, Thursday: here (building 51, room 03-026)

### Schedule:

```
Week N, Thursday, 8–10 lecture A1 (exercise sheet A online) Week N+1, Tuesday 8–10 lecture A2 Thursday 8–10 lecture A3 Week N+2, Monday, 12:00 (exercises A early submission) Tuesday, 8:00 (exercises A late submission) 8–10 tutorial A Thursday 8–10 lecture B1 (exercise sheet B online)
```

With a prefix of lectures, see homepage for details.

## Formalia: Exercises and Tutorials

## Schedule/Submission:

- hand-out/online on Thursday after tutorial,
   early turn in on following Monday by 12:00 local time
   regular turn in on following Tuesday by 8:00 local time
- should work in groups of approx. 3, clearly give names on submission
- please submit electronically by Mail to B. Westphal (cf. homepage); paper submissions are tolerated
- Rating system: "most complicated rating system ever"
  - Admission points (good-will rating, upper bound)
     ("reasonable proposal given student's knowledge before tutorial")
  - Exam-like points (evil rating, lower bound)
     ("reasonable proposal given student's knowledge after tutorial")

10% **bonus** for **early** submission.

- Tutorial: Plenary.
  - Together develop one good proposal, starting from discussion of the early submissions (anonymous).

## 1 - 2014-10-21 -Sformalia

## Formalia: Break

## Break:

• We'll have a **10 min. break** in the middle of each event from now on, unless a majority objects **now**.

## Formalia: Exam

### Exam Admission:

Achieving 50% of the regular **admission points** in total is **sufficient** for admission to exam.

Typically, 20 regular admission points per exercise sheet.

### • Exam Form:

- oral for BSc and on special demand,
- written for everybody else (if sufficiently many candidates remain).

Scores from the exercises do not contribute to the final grade.

## Formalia: Evaluation

### Mid-term Evaluation:

- We will have a mid-term evaluation (early December, roughly 1/3 of the course's time).
- If you decide to leave the course earlier you may want to do us a favour and tell us the reasons – by participating in the mid-term evaluation (will be announced on homepage).
- Note: we're always interested in

comments/hints/proposals/wishes/...

concerning form or content.

Feel free to approach us (tutors, me) in any form. We don't bite.


## Literature

## Literature: UML

- OMG: Unified Modeling Language Specification, Infrastructure, 2.1.2
- OMG: Unified Modeling Language Specification, Superstructure, 2.1.2
- OMG: Object Constraint Language Specification, 2.0
   All three: http://www.omg.org (cf. hyperlinks on course homepage)
- A. Kleppe, J. Warmer: The Object Constraint Language, Second Edition, Addison-Wesley, 2003.
- D. Harel, E. Gery: Executable Object Modeling with Statecharts, IEEE Computer, 30(7):31-42, 1997.
- B. P. Douglass: Doing Hard Time, Addison-Wesley, 1999.
- B. P. Douglass: ROPES: Rapid Object-Oriented Process for Embedded Systems, i-Logix Inc., Whitepaper, 1999.
- B. Oesterreich: Analyse und Design mit UML 2.1,
  - 8. Auflage, Oldenbourg, 2006.
- H. Stoerrle: UML 2 für Studenten, Pearson Studium Verlag, 2005.

## - 1 - 2014-10-21 - Slit -

## Literature: Modelling



 W. Hesse, H. C. Mayr: Modellierung in der Softwaretechnik: eine Bestandsaufnahme, Informatik Spektrum, 31(5):377-393, 2008.

- O. Pastor, S. Espana, J. I. Panach, N. Aquino: Model-Driven Development, Informatik Spektrum, 31(5):394-407, 2008.
- M. Glinz: Modellierung in der Lehre an Hochschulen: Thesen und Erfahrungen, Informatik Spektrum, 31(5):408-424, 2008.

http://www.springerlink.com/content/0170-6012

 U. Kastens, H. Kleine Büning: Modellierung – Grundlagen und Formale Methoden, 2. Auflage, Hanser-Verlag, 2008.

## Questions?

- [Dobing and Parsons, 2006] Dobing, B. and Parsons, J. (2006). How UML is used. *Communications of the ACM*, 49(5):109–114.
- [Glinz, 2008] Glinz, M. (2008). Modellierung in der Lehre an Hochschulen: Thesen und Erfahrungen. *Informatik Spektrum*, 31(5):425–434.
- [OMG, 2007a] OMG (2007a). Unified modeling language: Infrastructure, version 2.1.2. Technical Report formal/07-11-04.
- [OMG, 2007b] OMG (2007b). Unified modeling language: Superstructure, version 2.1.2. Technical Report formal/07-11-02.