Software Design, Modelling and Analysis in UML

Lecture 04: Object Diagrams

2011-11-09

Prof. Dr. Andreas Podelski, Dr. Bernd Westphal

Albert-Ludwigs-Universität Freiburg, Germany

Contents & Goals

Last Lecture:

-04 - 2011 - 11 - 09 -

• OCL Syntax and Semantics

This Lecture:

- Educational Objectives: Capabilities for following tasks/questions.
 - What is an object diagram? What are object diagrams good for?
 - When is an object diagram called partial? What are partial ones good for?
 - When is an object diagram an object diagram (wrt. what)?
 - Is this an object diagram wrt. to that other thing?
 - How are system states and object diagrams related?
 - What does it mean that an OCL expression is satisfiable?
 - When is a set of OCL constraints said to be consistent?
 - Can you think of an object diagram which violates this OCL constraint?

• Content:

- 04 - 2011-11-09 - Sprelim

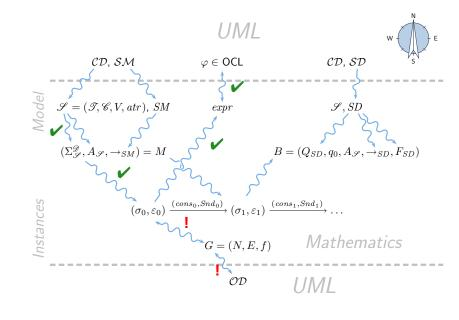
- Object Diagrams
- Example: Object Diagrams for Documentation
- OCL: consistency, satisfiability



Where Are We?



You Are Here.



– 04 – 2011-11-09 – Spostmap –

Object Diagrams

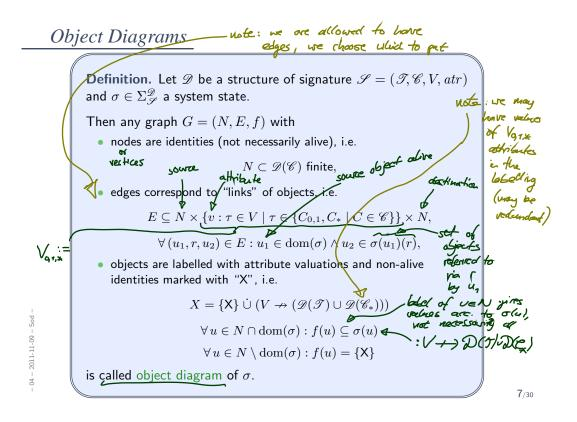
Graph

Definition. A node labelled graph is a triple

G = (N, E, f)

consisting of

- vertexes N,
- edges E,
- node labeling $f: N \to X$, where X is some label domain,



Graphical Representation of Object Diagrams

$$\begin{split} &N \subset \mathscr{D}(\mathscr{C}) \text{ finite, } E \subset N \times V_{0,1,*} \times N, \quad X = \{X\} \stackrel{{}_{\sim}}{\cup} (V \nrightarrow (\mathscr{D}(\mathscr{T}) \cup \mathscr{D}(\mathscr{C}_{*}))) \\ &u_{1} \in \operatorname{dom}(\sigma) \wedge u_{2} \in \sigma(u_{1})(r), \qquad f(u) \subseteq \sigma(u) \text{ or } f(u) = \{X\} \end{split}$$

$$&\text{ Assume } \mathscr{S} = (\{Int\}, \{C\}, \{v_{1} : Int, v_{2} : Int, r : C_{*}\}, \{C \mapsto \{v_{1}, v_{2}, r\}\}).$$

$$&\text{ Consider} \\ &\sigma = \{\underline{u_{1} \mapsto \{v_{1} \mapsto 1, v_{2} \mapsto 2, r \mapsto \{u_{2}\}\}}, \underline{u_{2} \mapsto \{v_{1} \mapsto 3, v_{2} \mapsto 4, r \mapsto \emptyset\}} \quad \mathcal{U}_{*} \neq \mathbf{v}_{2} \\ &\text{ Then } G = (N, E, f) \\ &= (\{\underline{u_{1}, u_{2}}\}, \{(\underline{u_{1}, r, u_{2})}\}, \{u_{1} \mapsto \{v_{1} \mapsto 1, v_{2} \mapsto 2\}, u_{2} \mapsto \{v_{1} \mapsto 3, v_{2} \mapsto 4\}\}, \\ &\text{ is an object diagram of } \sigma \text{ wrt. } \mathscr{S} \text{ and any } \mathscr{D} \text{ with } \mathscr{D}(Int) \supseteq \{1, 2, 3, 4\}. \\ &\text{ } \mathcal{G}_{*} = (\{\mathcal{G}_{*} \otimes \mathcal{S}) \qquad \mathcal{G}_{*} = \{ v_{n} \mapsto \{v_{n} \mapsto 1, v_{2} \mapsto 2\}, (\omega_{n} \mapsto \{v_{n} \mapsto \{v_{n} \mapsto 1, v_{2} \mapsto 2\}, (\omega_{n} \mapsto \{v_{n} \mapsto 1, v_{n} \mapsto 2\}, (\omega_{n} \mapsto \{v_{n} \mapsto 1, v_{n} \mapsto 2\}, (\omega_{n} \mapsto 1, v_{n} \mapsto 1\}, (\omega_{n} \mapsto 2\}, (\omega_{n} \mapsto 2), (\omega_{n} \mapsto 2\}, (\omega_{n} \mapsto 2\}, (\omega_{n} \mapsto 2), (\omega_{n} \mapsto 2\}, (\omega_{n} \mapsto 2\}, (\omega_{n} \mapsto 2), (\omega_{n} \mapsto 2), (\omega_{n} \mapsto 2),$$

- 04 - 2011-11-09 - Sod -

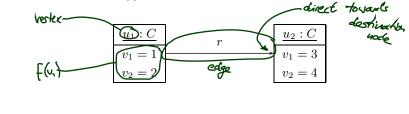
Graphical Representation of Object Diagrams

$$\begin{split} N \subset \mathscr{D}(\mathscr{C}) \text{ finite, } & E \subset N \times V_{0,1,*} \times N, \quad X = \{\mathsf{X}\} \stackrel{.}{\cup} (V \nrightarrow (\mathscr{D}(\mathscr{T}) \cup \mathscr{D}(\mathscr{C}_*))) \\ & u_1 \in \operatorname{dom}(\sigma) \land u_2 \in \sigma(u_1)(r), \qquad f(u) \subseteq \sigma(u) \text{ or } f(u) = \{\mathsf{X}\} \end{split}$$

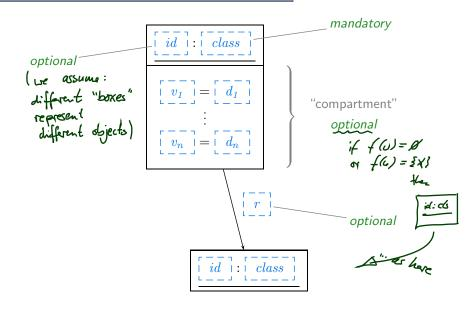
- Assume $\mathscr{S} = ({Int}, {C}, {v_1 : Int, v_2 : Int, r : C_*}, {C \mapsto {v_1, v_2, r}}).$
- Consider $\sigma = \{u_1 \mapsto \{v_1 \mapsto 1, v_2 \mapsto 2, r \mapsto \{u_2\}\}, u_2 \mapsto \{v_1 \mapsto 3, v_2 \mapsto 4, r \mapsto \emptyset\}\}$
- Then G = (N, E, f)
 - $= (\{u_1, u_2\}, \{(u_1, r, u_2)\}, \{u_1 \mapsto \{v_1 \mapsto 1, v_2 \mapsto 2\}, u_2 \mapsto \{v_1 \mapsto 3, v_2 \mapsto 4\}\},$

is an object diagram of σ wrt. $\mathscr S$ and any $\mathscr D$ with $\mathscr D(Int)\supseteq\{1,2,3,4\}.$

• We may equivalently (!) represent G graphically as follows:



UML Notation for Object Diagrams

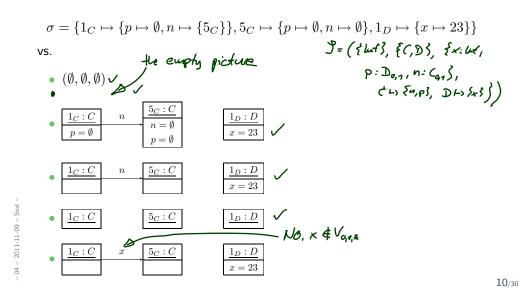


- 04 - 2011-11-09 - Sod -

- 04 - 2011-11-09 - Sod -

Object Diagrams: More Examples

 $\begin{array}{ll} N \subset \mathscr{D}(\mathscr{C}) \text{ finite,} & E \subset N \times V_{0,1,*} \times N, & X = \{\mathsf{X}\} \stackrel{.}{\cup} (V \nrightarrow (\mathscr{D}(\mathscr{T}) \cup \mathscr{D}(\mathscr{C}_*))) \\ & u_1 \in \operatorname{dom}(\sigma) \land u_2 \in \sigma(u_1)(r), & f(u) \subseteq \sigma(u) \text{ or } f(u) = \{\mathsf{X}\} \end{array}$

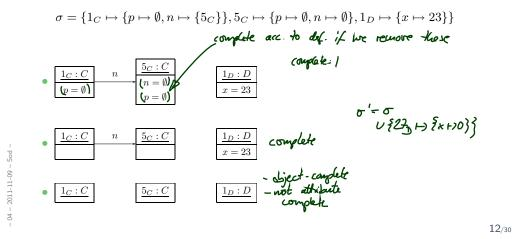


Complete vs. Partial Object Diagram

- 04 - 2011-11-09 - Sod

• $N = \operatorname{dom}(\sigma)$, if $u_2 \in \sigma(u_1)(r)$, then $(u_1, r, u_2) \in E$, • $f(u) = \sigma(u)|_{V_{\mathscr{T}}} \cup \{r \mapsto (\sigma(u)(r) \setminus N) \mid \sigma(u)(r) \setminus N\}$

Complete or partial? (with system state o)



Complete/Partial is Relative

- Claim:
 - Each finite system state has exactly one complete object diagram.
 - A finite system state can have many partial object diagrams.
- Each object diagram G represents a set of system states, namely

 $G^{-1} := \{ \sigma \in \Sigma^{\mathscr{D}}_{\mathscr{S}} \mid G \text{ is an object diagram of } \sigma \}$

(consistent)

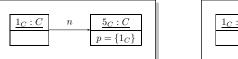
Observation: If somebody tells us, that a given object diagram G is complete, we can uniquely reconstruct the corresponding system state. In other words: G⁻¹ is then a singleton.

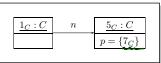
Corner Cases

14/30

Closed Object Diagrams vs. Dangling References

Find the 10 differences! (Both diagrams shall be complete.)





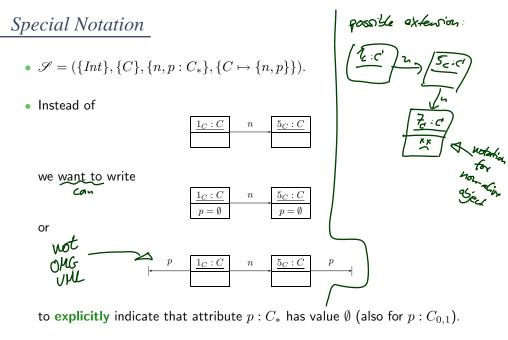
Definition. Let σ be a system state. We say attribute $v \in V_{0,1,*}$ has a dangling reference in object $u \in \text{dom}(\sigma)$ if and only if the attribute's value comprises an object which is not alive in σ , i.e. if

$$\sigma(u)(v) \not\subset \operatorname{dom}(\sigma)$$

We call σ closed if and only if no attribute has a dangling reference in any object alive in $\sigma.$

Observation: Let G be the (!) complete object diagram of a closed system state σ . Then the nodes in G are labelled with \mathscr{T} -typed attribute/value pairs only.

- 04 - 2011-11-09 - Sodsconf -



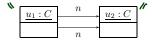
16/30

Aftermath

- 04 - 2011-11-09 - Sodsconf

We slightly deviate from the standard (for reasons):

• In the course, $C_{0,1}$ and C_* -typed attributes only have sets as values. UML also considers multisets, that is, they can have



(This is not an object diagram in the sense of our definition because of the requirement on the edges E. Extension is straightforward but tedious.)

- We allow to give the valuation of $C_{0,1}$ or C_* -typed attributes in the values compartment.
 - Allows us to indicate that a certain r is not referring to another object.
 - Allows us to represent "dangling references", i.e. references to objects which are not alive in the current system state.

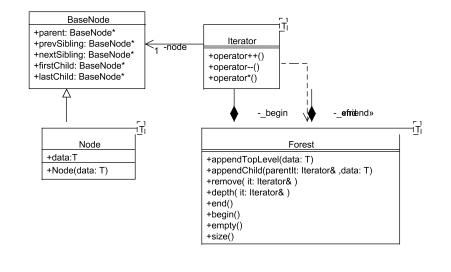
• We introduce a graphical representation of \emptyset values.

The Other Way Round

18/30

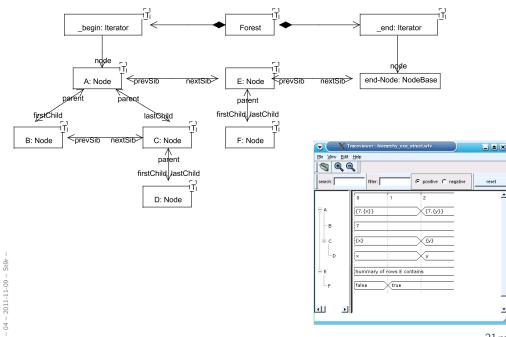
Example: Object Diagrams for Documentation

-04 - 2011-11-09 - St9r



20/30

Example: Illustrative Object Diagram [Schumann et al., 2008]



OCL Consistency

22/30

OCL Satisfaction Relation

In the following, ${\mathscr S}$ denotes a signature and ${\mathscr D}$ a structure of ${\mathscr S}.$

Definition (Satisfaction Relation). Let φ be an OCL constraint over \mathscr{S} and $\sigma \in \Sigma_{\mathscr{S}}^{\mathscr{D}}$ a system state. We write • $\sigma \models \varphi$ if and only if $I[\![\varphi]\!](\sigma, \emptyset) = true$. • $\sigma \nvDash \varphi$ if and only if $I[\![\varphi]\!](\sigma, \emptyset) = false$.

Note: In general we can't conclude from $\neg(\sigma \models \varphi)$ to $\sigma \not\models \varphi$ or vice versa.

• Let G be an object diagram of signature \mathscr{S} wrt. structure \mathscr{D} . Let expr be an OCL expression over \mathscr{S} .

We say G satisfies expr, denoted by $G \models expr$, if and only if

$$\forall \, \sigma \in G^{-1} : \sigma \models expr.$$

• If G is complete, we can also talk about " $\not\models$ ".

(Otherwise better not to avoid confusion: G^{-1} could comprise different system states in which *expr* evaluates to *true*, *false*, and \perp .)

• Example: (complete — what if not complete wrt. object/attribute/both?)

$1_C: C$	n	$5_C : C$	$1_D: D$
$n = \emptyset$	*	$n = \emptyset$	$\frac{1D \cdot D}{x = 23}$
$p - \psi$		$p = \emptyset$	x = 23

- context C inv : $n \rightarrow \text{isEmpty}() \longrightarrow file file$
- context C inv : $p \cdot n \rightarrow \text{isEmpty}() \longrightarrow \bot_{\text{Sec}}$
- context D inv : $x \neq 0$ $\checkmark \bullet$ true

24/30

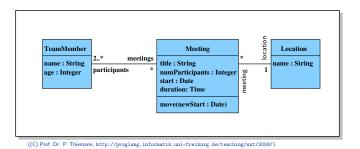
OCL Consistency

Definition (Consistency). A set $Inv = \{\varphi_1, \ldots, \varphi_n\}$ of OCL constraints over \mathscr{S} is called consistent (or satisfiable) if and only if there exists a system state of \mathscr{S} wrt. \mathscr{D} which satisfies all of them, i.e. if

 $\exists \, \sigma \in \Sigma^{\mathscr{D}}_{\mathscr{S}} : \sigma \models \varphi_1 \wedge \ldots \wedge \sigma \models \varphi_n$

and inconsistent (or unrealizable) otherwise.

- 04 - 2011-11-09 - Soclsat



- context Location inv : *name* = 'Lobby' implies meeting -> isEmpty()
- context *Meeting* inv :
 - title = 'Reception' implies location . name = "Lobby"
- allInstances_{Meeting} -> exists(w : Meeting | w . title = 'Reception')



Deciding OCL Consistency

- Whether a set of OCL constraints is satisfiable or not is **in general not as obvious** as in the made-up example.
- Wanted: A procedure which decides the OCL satisfiability problem.
- Unfortunately: in general undecidable.

Otherwise we could, for instance, solve diophantine equations

$$c_1 x_1^{n_1} + \dots + c_m x_m^{n_m} = d.$$

Encoding in OCL:

 $\mathsf{allInstances}_{\mathsf{C}} \to \mathsf{exists}(w: C \mid c_1 * w.x_1^{n_1} + \dots + c_m * w.x_m^{n_m} = d).$

- 04 - 2011-11-09 - Soclsat -

- Whether a set of OCL constraints is satisfiable or not is in general not as obvious as in the made-up example.
- Wanted: A procedure which decides the OCL satisfiability problem.
- Unfortunately: in general undecidable.

Otherwise we could, for instance, solve diophantine equations

$$c_1 x_1^{n_1} + \dots + c_m x_m^{n_m} = d.$$

Encoding in OCL:

allInstances_C -> exists($w: C \mid c_1 * w.x_1^{n_1} + \dots + c_m * w.x_m^{n_m} = d$).

And now? Options:

[Cabot and Clarisó, 2008]

- Constrain OCL, use a less rich fragment of OCL.
- Revert to finite domains basic types vs. number of objects.

27/30

OCL Critique

Expressive Power:

- "Pure OCL expressions only compute primitive recursive functions, but not recursive functions in general." [Cengarle and Knapp, 2001]
- Evolution over Time: "finally self.x > 0"
 - Proposals for fixes e.g. [Flake and Müller, 2003]. (Or: sequence diagrams.)
- Real-Time: "Objects respond within 10s" Proposals for fixes e.g. [Cengarle and Knapp, 2002]
- Reachability: "After insert operation, node shall be reachable."

Fix: add transitive closure.

• Concrete Syntax

"The syntax of OCL has been criticized – e.g., by the authors of Catalysis [...] – for being hard to read and write.

- OCL's expressions are stacked in the style of Smalltalk, which makes it hard to see the scope of quantified variables.
- Navigations are applied to atoms and not sets of atoms, although there is a collect operation that maps a function over a set.
- Attributes, [...], are partial functions in OCL, and result in expressions with undefined value." [Jackson, 2002]

- 04 - 2011-11-09 - Soclsai

04 - 2011-11-09 - Soclsat

References

29/30

References

- [Cabot and Clarisó, 2008] Cabot, J. and Clarisó, R. (2008). UML-OCL verification in practice. In Chaudron, M. R. V., editor, MoDELS Workshops, volume 5421 of Lecture Notes in Computer Science. Springer.
- [Cengarle and Knapp, 2001] Cengarle, M. V. and Knapp, A. (2001). On the expressive power of pure OCL. Technical Report 0101, Institut für Informatik, Ludwig-Maximilians-Universität München.
- [Cengarle and Knapp, 2002] Cengarle, M. V. and Knapp, A. (2002). Towards OCL/RT. In Eriksson, L.-H. and Lindsay, P. A., editors, FME, volume 2391 of Lecture Notes in Computer Science, pages 390-409. Springer-Verlag.
- [Flake and Müller, 2003] Flake, S. and Müller, W. (2003). Formal semantics of static and temporal state-oriented OCL constraints. Software and Systems Modeling, 2(3):164-186.
- [Jackson, 2002] Jackson, D. (2002). Alloy: A lightweight object modelling notation. ACM Transactions on Software Engineering and Methodology, 11(2):256–290.
- [OMG, 2007a] OMG (2007a). Unified modeling language: Infrastructure, version 2.1.2. Technical Report formal/07-11-04.
- [OMG, 2007b] OMG (2007b). Unified modeling language: Superstructure, version 2.1.2. Technical Report formal/07-11-02.
- 2011-11 [Schumann et al., 2008] Schumann, M., Steinke, J., Deck, A., and Westphal, B. (2008).
- Traceviewer technical documentation, version 1.0. Technical report, Carl von Ossietzky - 04
 - Universität Oldenburg und OFFIS.